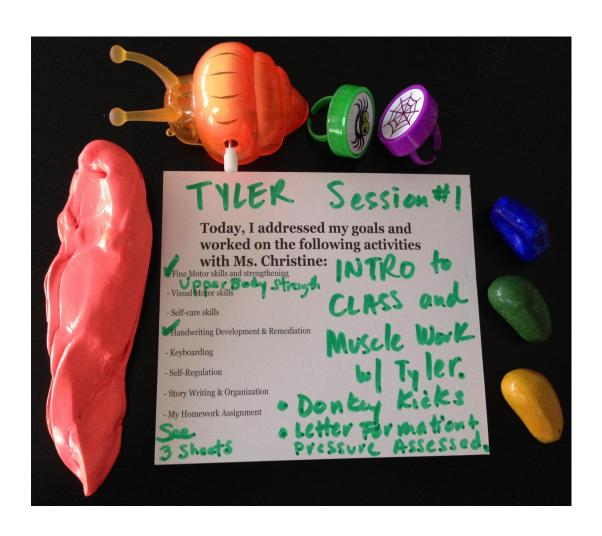
OT, OT WHAT DO YOU SEE? PLEASE SHARE WITH ME!

Handwriting and Keyboarding Tips for Learners with Autism

AGENDA 9:15-10:45

MY GOALS WITH HANDWRITING & KEYBOARDING



A FEW OF MY FAVORITE THERAPY THINGS.....



POST IT NOTES

- "A HA" IDEAS
- LOOKING FOR TAKE HOME
 IDEAS TODAY!
- CHILDREN/STUDENTS ON YOUR MIND

POSITIONING: HEAD, SHOULDERS, KNEES AND TOES

LET'S WARM UP!

• Big Muscles: Brain Gym activities, Animal Walks

Marching >> Sitting and Stomping Feet


• Small Muscles: Finger Plays

• Fingertip Tapping, Rubbing Hands Together


FINGER PLAYS & HAND CLAPPING SONGS

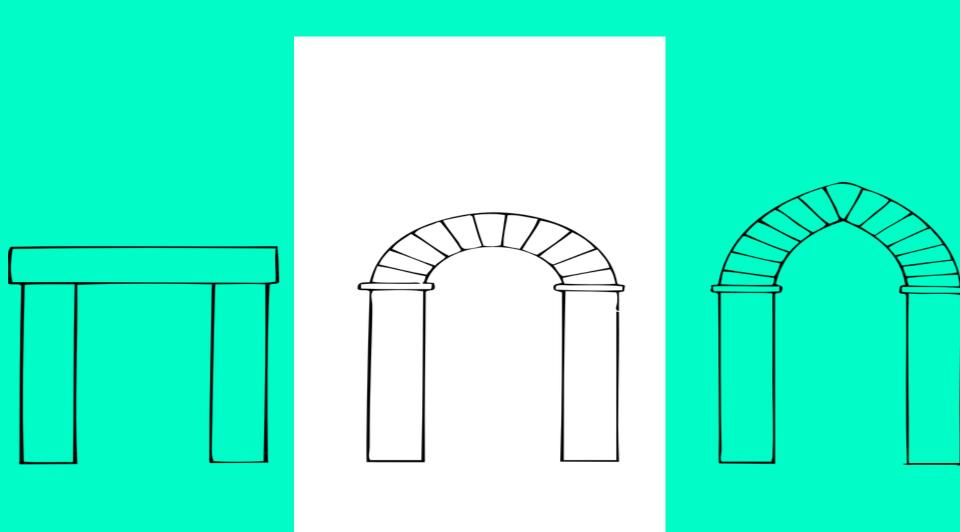
How Many Do you Know?


HAND ANATOMY:
"SEPARATE" THE
HAND INTO QUIET &
TALKING PARTS



LET'S PRACTICE. REST YOUR PINKY SIDE ON THE TABLE.








DEEP PRESSURE IS CALMING. SIT CLOSE.

FOR WRITING: PINCH, PUSH, PRESS, DRAG!

- Tracing
- Highlighter
- Modeling
- Wet tracing
- ChalkUse("RainbowWriting")
- Paintbrush






COLORING HAS BENEFITS!






WHEN A CHILD HAS A DIFFERENT GRASP

TRACING



HANDWRITING WITHOUT TEARS SLATES







UPPERCASE LETTER FORMATION


Ideas to Try for Handwriting Development




GRAY BLOCK PAPER

Learning Without Tears

*LET's PRACTICE







IT'S TIME TO PRACTICE LOWERCASE

PRE WRITING >>>
LETTER AND #>>>
WRITING WORDS!


START WITH LARGE WRITING

Then ONTO Little Muscles & Smaller Writing





WEIGHT BEARING: PRESS THOSE ARMS AND PALMS DOWN















DEVELOPING HAND STRENGTH






WAIT, WAIT!

Activities to do before hand

- Finger Plays
- Finger exercises
- Talk about finger placement
- Model many times



WAIT! WAIT!


WANTED: MORE STRENGTHENING ACTIVITIES

Weak Grip?

• Do Exercises

• Change the TOOL

DEMONSTRATE





RePOSITION

DO ACTIVITIES THAT ARE INTERESTING...












MAGNET BOARDS







VERTICAL SURFACES: SLANTBOARDS, EASELS, OR THE HOME FRIDGE






OPPOSITION WITH A WEAK THUMB



KEYBOARDING




Let's Try and Fill it in!

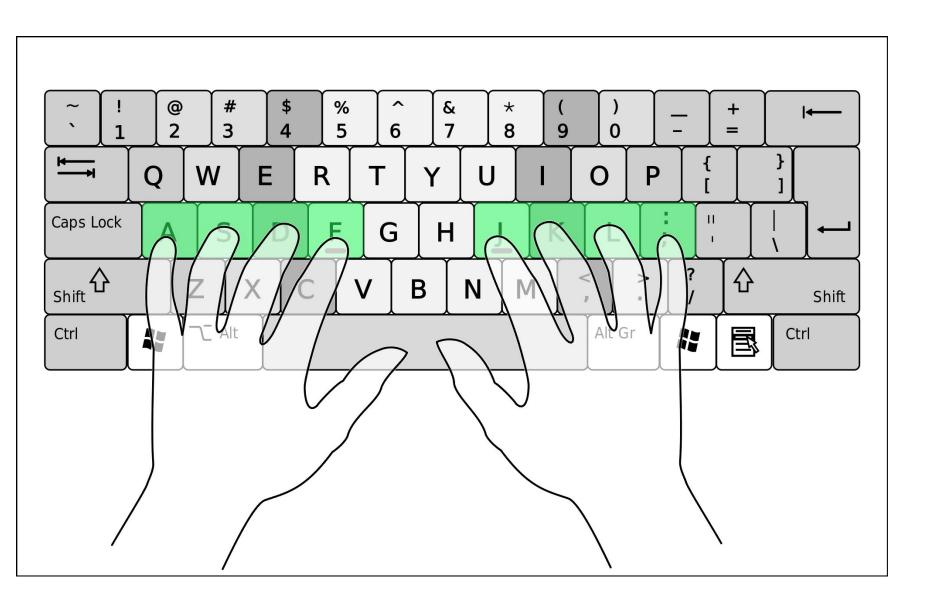
PRESSURE



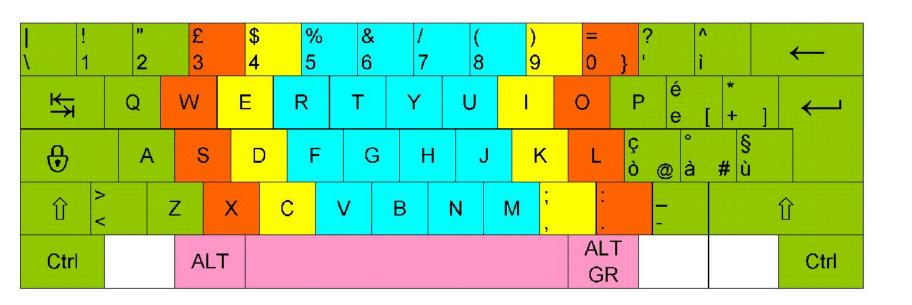





KEYBOARDING




COLOR CODE






TYPING CLUB IN CHROMEBOOKS





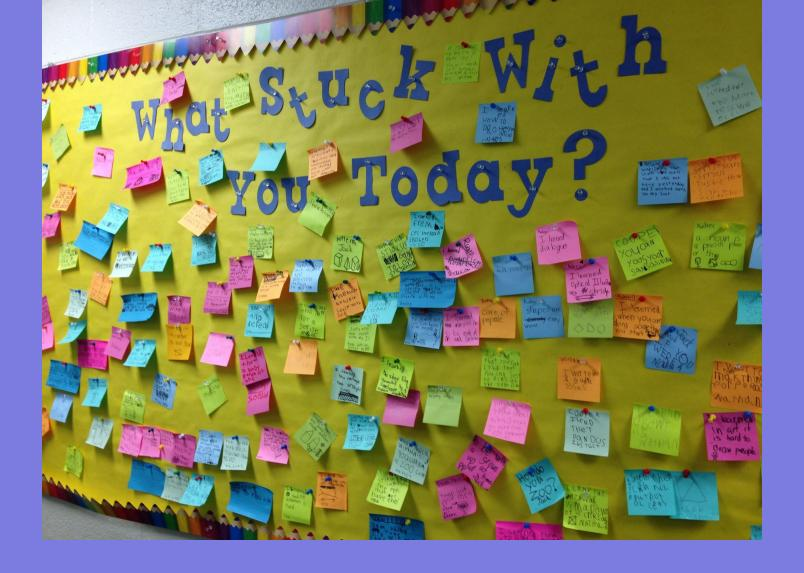
ALPHA SMART NEO 2



DEXTERIA FINE MOTOR SKILL DEVELOPMENT APP

DAILY FUN PRACTICE







Questions and Answers

NEXT.... SENSORY STRATEGIES FOR LEARNERS WITH AUTISM